

TEACHERS LOVE THIS RESOURCE!

Check out what teachers have to say about this resource.

$\star\star\star\star\star\star$

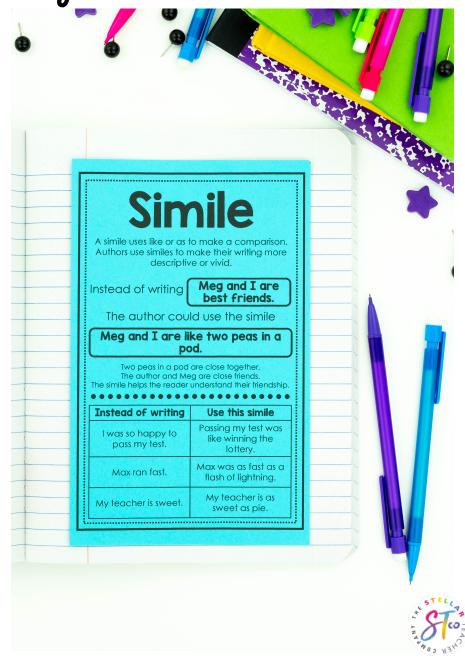
The resources and activities in this bundle were perfectly fitting and engaging complements to my curriculum and instruction. Thank you for creating and sharing! - Carolyn B.

$\star\star\star\star\star$

My students needed clear, concise visuals for figurative language comprehension, and this bundle was very helpful. I printed it in different sizes for displaying as well as for their binders. - Jill J.

$\star \star \star \star \star$

This bundle was extremely helpful in giving my students a quick reference for figurative language. - A.B.



ANCHOR CHARTS

Provides clear and concise language to help you teach 14 types of figurative language.




- Includes 14 anchor charts to help you teach figurative language.
- Half page versions are perfect for students journals.
- These anchor charts are a perfect reference tool to use when introducing the types of figurative language.



TASK CARDS

Easy low-prep way to give students practice reading and understanding figurative language.



- 20 Half Page Reading task cards. Includes graphic organizers and reading response questions.
- Great for small group or reading assessment.

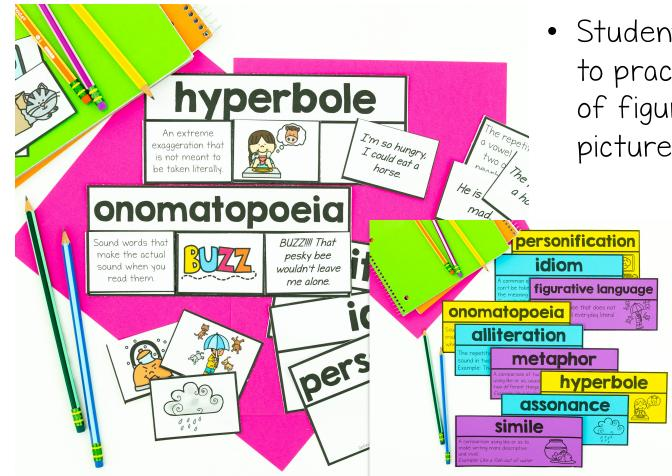
Focuses on the following types of figurative language:

- Metaphors
- Similes
- Idioms
- Hyperbole
- Personification
- Onomatopoeia



WORD WALL/SORT

A Two-In-One Resource: Interactive sort perfect for a reading center and word wall cards perfect for a classroom display.

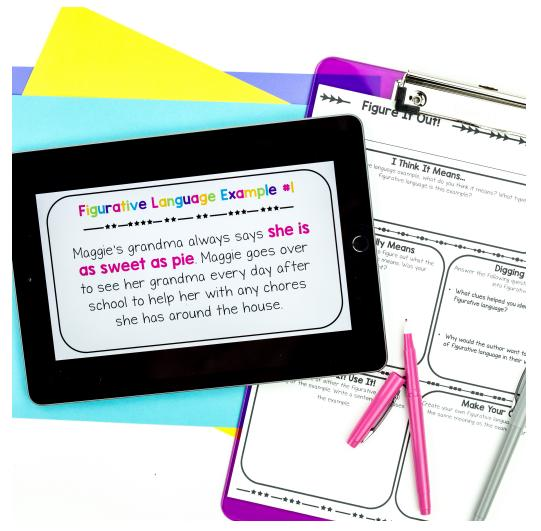


• Students love using the sorts to practice matching examples of figurative language to the picture and definition.



WEEKLY ROUTINE

In less than 5 minutes a day, your students get practice with 5 types of figurative language.



- Includes a quick and easy weekly routine to help introduce and teach 40 examples of figurative language.
- Includes whole group PPT, student recording sheet, teacher answer key.
- Fun and engaging for students.
- Quick and easy for teachers!

IDIOM POSTERS


Display these in your classroom to help your students understand the meaning behind 40 common idioms.



Very happy with this resource!! This has been one of the most engaging ways to teach idioms. One of my kids even requested this resource during a session. I like that the answer is included on the page along with a short story to give it context." – Elizabeth A.

Hey! Let's be friends!

Click the icon below to follow me on social media.





Looking for new ideas and easy-to-implement strategies?

Tune in to the **Stellar Teacher Podcast** each week to hear me share actionable strategies that will help take you to the next level of your teaching career!

Click <u>HERE</u> to listen!

Ideal The Stellar teacher company Description